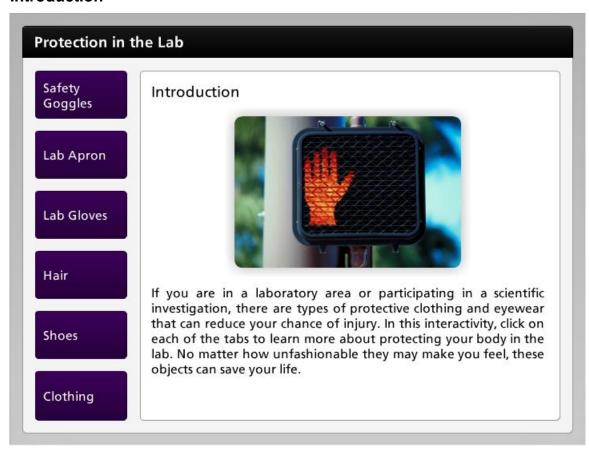
Introduction



If you are in a laboratory area or participating in a scientific investigation, there are types of protective clothing and eyewear that can reduce your chance of injury. In this interactivity, click on each of the tabs to learn more about protecting your body in the lab. No matter how unfashionable they may make you feel, these objects can save your life.



Safety Goggles



By always wearing safety goggles, you block chemicals from splashing into your eyes, as well as shield them from animal scratches and bites, and deflect any flying debris in the air. Your goggles must entirely cover the area around your eyes, such as the ones pictured here.



Lab Apron



A lab apron protects your vital organs and most of the front. Most laboratory aprons today are flame retardant and have a special protective coating on them that is resistant to acids, bases, and other corrosive materials.



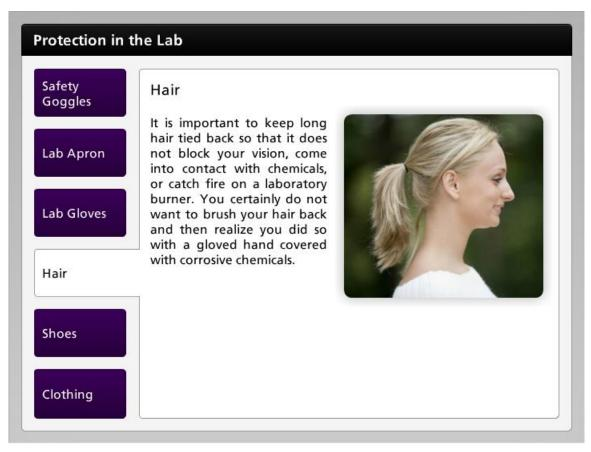
Lab Gloves



In addition to keeping your hands clean, gloves protect your hands against chemical and biological hazards during experiments and dissections. There are many different kinds of gloves depending on the potential hazards of the experiment. Make sure to wear gloves that are appropriate to the experiment, and that fit properly.



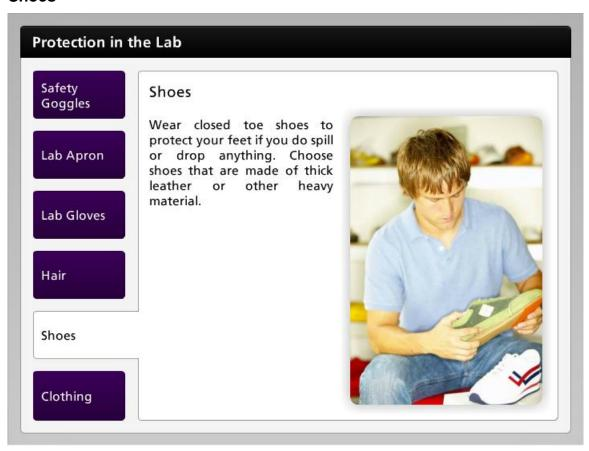
Hair



It is important to keep long hair tied back so that it does not block your vision, come into contact with chemicals, or catch fire on a laboratory burner. You certainly do not want to brush your hair back and then realize you did so with a gloved hand covered with corrosive chemicals.



Shoes



Wear closed toe shoes to protect your feet if you do spill or drop anything. Choose shoes that are made of thick leather or other heavy material.



Clothing



Avoid wearing loose-fitting or baggy clothing, dresses, or skirts that can easily catch fire or come into contact with chemicals. Jeans or pants and long-sleeved shirts offer reasonable protection.

