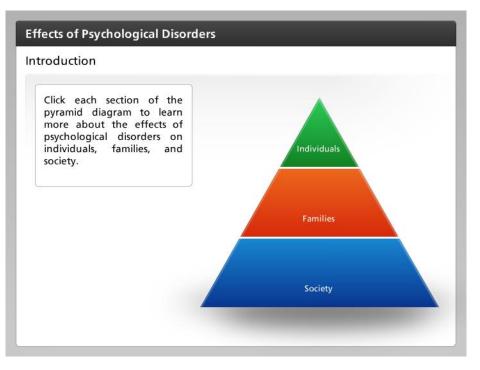
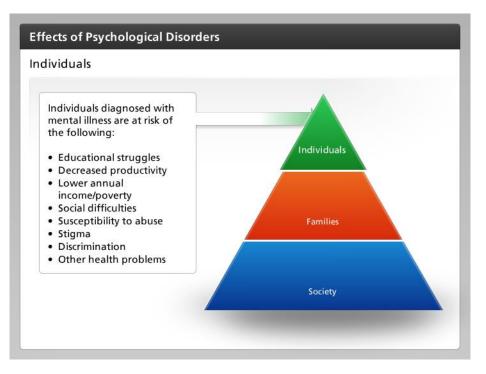
### Introduction



Click each section of the pyramid diagram to learn more about the effects of psychological disorders on individuals, families, and society.



### Individuals

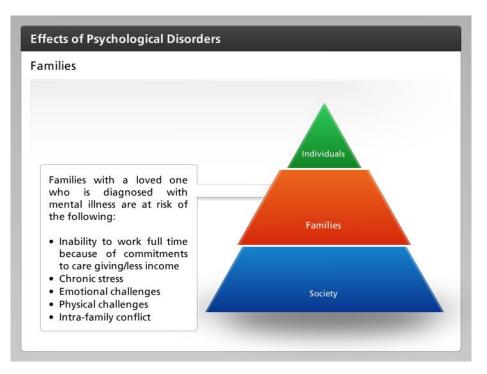


Individuals diagnosed with mental illness are at risk of the following:

- Educational struggles
- Decreased productivity
- Lower annual income/poverty
- Social difficulties
- Susceptibility to abuse
- Stigma
- Discrimination
- Other health problems



## Families

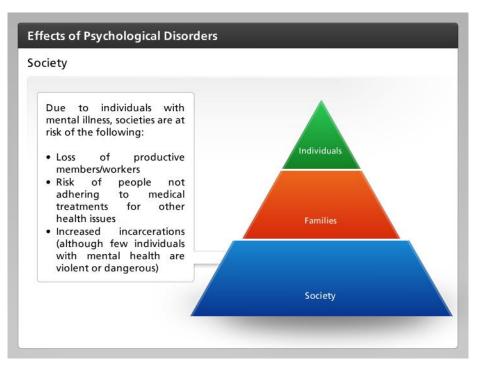


Families with a loved one who is diagnosed with mental illness are at risk of the following:

- Inability to work full time because of commitments to care giving/less income
- Chronic stress
- Emotional challenges
- Physical challenges
- Intra-family conflict



## Society



Due to individuals with mental illness, societies are at risk of the following:

- Loss of productive members/workers
- Risk of people not adhering to medical treatments for other health issues
- Increased incarcerations (although few individuals with mental health are violent or dangerous)

